

2024

# **3Q 2024 RESULTS PRESENTATION**

**Unaudited IFRS Figures** 

TBC LEASING AT A GLANCE INDUSTRY AND MARKET OVERVIEW PERFORMANCE OVERVIEW ANNEXES

## AT A GLANCE | STRONG PRESENCE IN LEASING INDUSTRY



#### NO. 1 LEASING COMPANY IN ATTRACTING INTERNATIONAL FINANCIAL RESOURCES

## **Fitch**Ratings

**BB, STABLE OUTLOOK** 

Highest among non-banking institutions



**BARTA three-time Winner** 

Best Annual Report and Transparency, SME Companies

2003

TBCL Established 2016

- Retail business Launched
- Portfolio surpassed 100
   MGEL

2018

Celebrating 15th Anniversary with 240 MGEL Portfolio

- 2020
- No. 1 Company in the market with the largest placement of GEL public bonds on Georgian Stock Exchange;
- Fitch Credit Rating Assigned;
- Enabled Clients to take advantage of three-time Grace Period

#### 2021

- Fitch affirmed credit rating and revised outlook to stable;
- Winner of BARTA 2021 in the nomination of the Best Annual Report and Transparency 2021, Small and Medium Companies

#### 2022

- Fitch Affirms TBC Leasing at 'BB-'; Outlook Stable
- Winner of BARTA 2022 in the nomination of the best Annual Report and Transparency 2022, Small and Medium Companies

#### 2023

- Public issuance of GEL 100 million senior bonds:
- Public issuance of GEL 15 million Green Bonds:
- Winner of BARTA 2023 in the nomination of the best Annual Report and Transparency 2023, Small and Medium Companies

## **STRATEGY ROADMAP**

**GROWTH** 

Increase the lease portfolio by 20% by 2025

Increase Green Portfolio

PROCESS OPTIMIZATION

Lending Process Optimization

**Product Optimization** 

PROFITABILITY
AND
EFFICIENCY

Income Growth

Cost Efficiency

**Funding Optimization** 

Capital Optimization

LEASING MARKET GROWTH

**Brand Awareness** 

Leasing Product Awareness

## **ENABLERS**

#### **PEOPLE**

Employee-centric and competitive working environment to attract, promote and retain right people

### **TECHNOLOGIES**

Constant improvement of digital environment, platforms and infrastructure to achieve business growth

## ASSET MANAGEMENT

Develop expertize and knowledge in leasing asset-related services to provide consulting and value added services to clients

### RISK MANAGEMENT

Prudent risk management by leveraging data analytics, having digital capabilities and experienced people

## **SUPERVISORY BOARD AND MANAGEMENT TEAM**



**GEORGE TKHELIDZE Chairman**Deputy CEO, Corporate & Investment Banking
TBC Bank Group PLC



NINO MASURASHVILI Deputy Chairman Deputy CEO, Chief Risk Officer TBC Bank Group PLC



**TORNIKE GOGICHAISHVILI Member**Deputy CEO, Retail Banking
TBC Bank Group PLC



MERI CHACHANIDZE Member Managing Director TBC Capital LLC



**ZURAB PICHKHAIA Independent Member**Head of Audit Committee
TBC Leasing JSC



GAGA GOGUA
Chief Executive Officer



**MANAGEMENT** 

Nugzar Loladze Chief Financial Officer



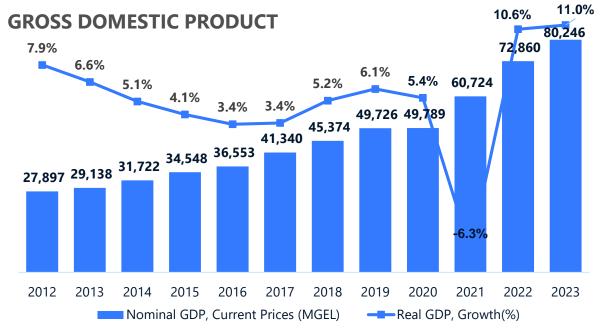
Zurab Gugushvili Chief Commercial Officer



Giorgi Maisuradze Chief Risk Officer

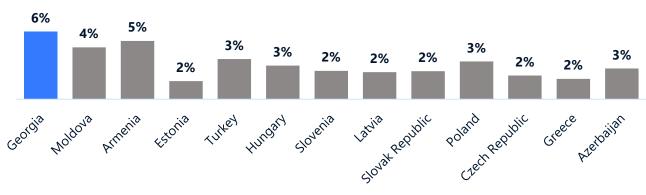
TBC LEASING AT A GLANCE INDUSTRY AND MARKET OVERVIEW PERFORMANCE OVERVIEW ANNEXES

### **POSITIVE ECONOMIC OUTLOOK**

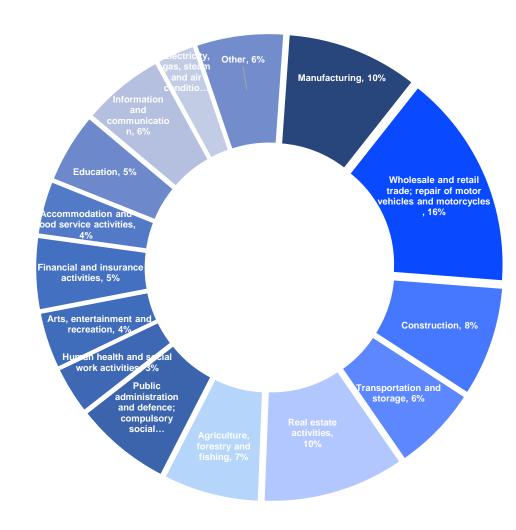


Source: Geostat, IMF - World Economic Outlook 2024

## REAL GDP GROWTH | 2024-2029 AVERAGE One of the fastest developing economies in the region



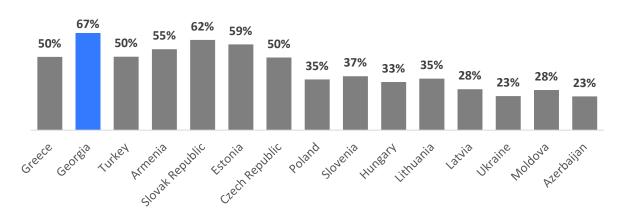
#### NOMINAL GDP STRUCTURE | 2023



## LONG-TERM, HIGH GROWTH PROSPECTS

#### PRIVATE SECTOR CREDIT-TO-GDP | 2023

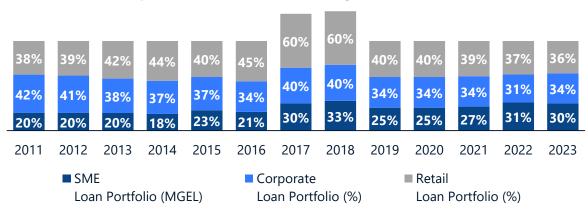
Georgia stands alongside Turkey and other peer countries



Source: World Bank

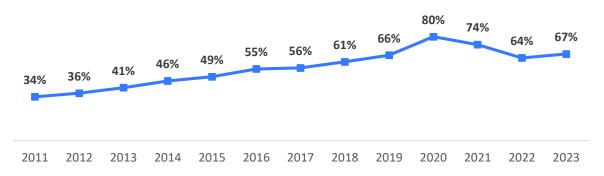
#### **CORPORATE LOAN PORTFOLIO | GEORGIA**

Volume of the SME portfolio has increased almost eight fold since 2012



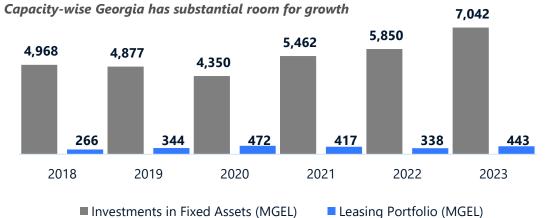
#### PRIVATE SECTOR CREDIT-TO-GDP | GEORGIA

Expansion in financial activity reflects a favorable economic environment in Georgia



Source: World Bank

#### INVESTMENTS IN FIXED ASSETS VS LEASING PORTFOLIO

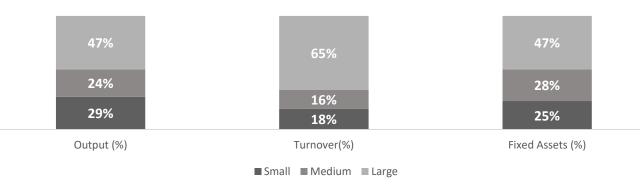


- {

## LONG-TERM, HIGH GROWTH PROSPECTS continued

#### SMES DOMINATE THE ENTERPRISE LANDSCAPE IN GEORGIA

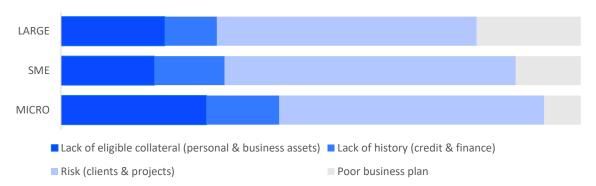
SMEs account for 53% of total production value and 34% of turnover of private sector



Source: Geostat

#### REASONS FOR LOAN APPLICATION REJECTIONS

Lack of eligible collateral reflects the inability of firms to comply with banks' collateral requirements – making leasing more attractive way of financing



Source: European Investment Bank - Financing in Georgia: Small and medium enterprises and the private sector, 2018 EIB Bank Lending Survey

#### **AVAILABILITY OF FINANCIAL INSTRUMENTS IN SMES**

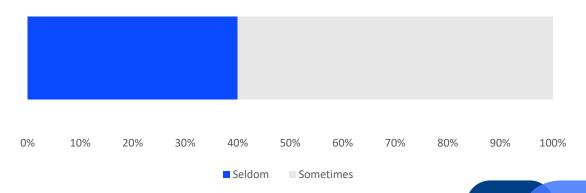
Leasing has progressively gained importance



Source: European Investment Bank - Financing in Georgia: Small and medium enterprises and the private sector, 2018 EIB Bank Lending Survey

#### **SME LOAN APPLICATION REJECTION FREQUENCIES**

According to the EIB Bank Lending Survey, a significant level of loan rejections persists in the Georgian market



Source: European Investment Bank - Financing in Georgia: Small and medium enterprises and the private sector, 2018 EIB Bank Lending Survey

## CLEAR MARKET LEADER | Supporting countries economic growth

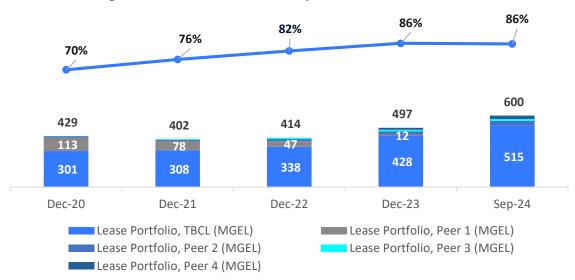
#### **GROWTH IN LEASING MARKET EXPECTED TO CONTINUE**

Leasing industry has grown with c.14% CAGR last six years and currently represents c.1% of **GDP** compared to c.5% in peer countries



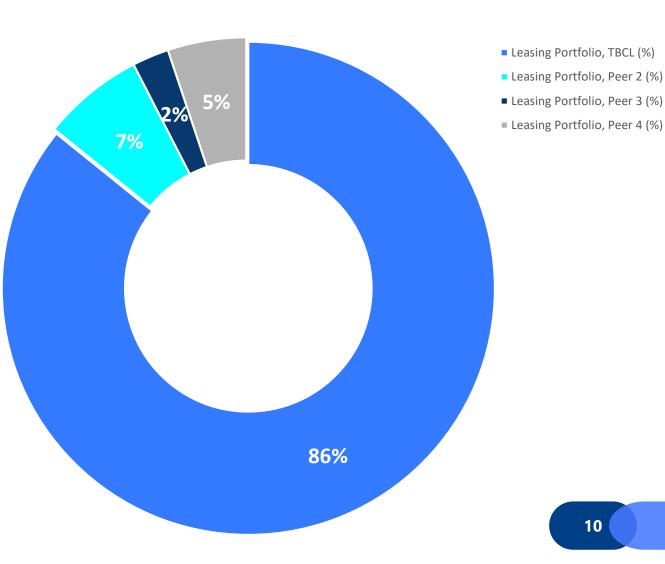
#### LEASE PORTFOLIO MARKET SHARE DYNAMICS

Leader in Georgia with established #1 market position



#### MARKET SHARE, LEASE PORTFOLIO | 3Q24

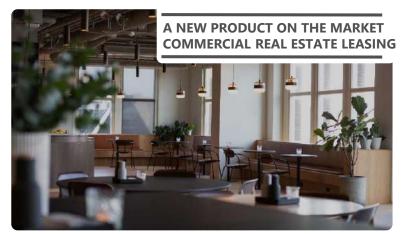
Significantly concentrated market



TBC LEASING AT A GLANCE INDUSTRY AND MARKET OVERVIEW PERFORMANCE OVERVIEW ANNEXES

## **OPERATIONAL HIGHLIGHTS**

#### **INTRODUCTION OF NEW PRODUCTS**







#### **CAR DEALER COOPERATION**

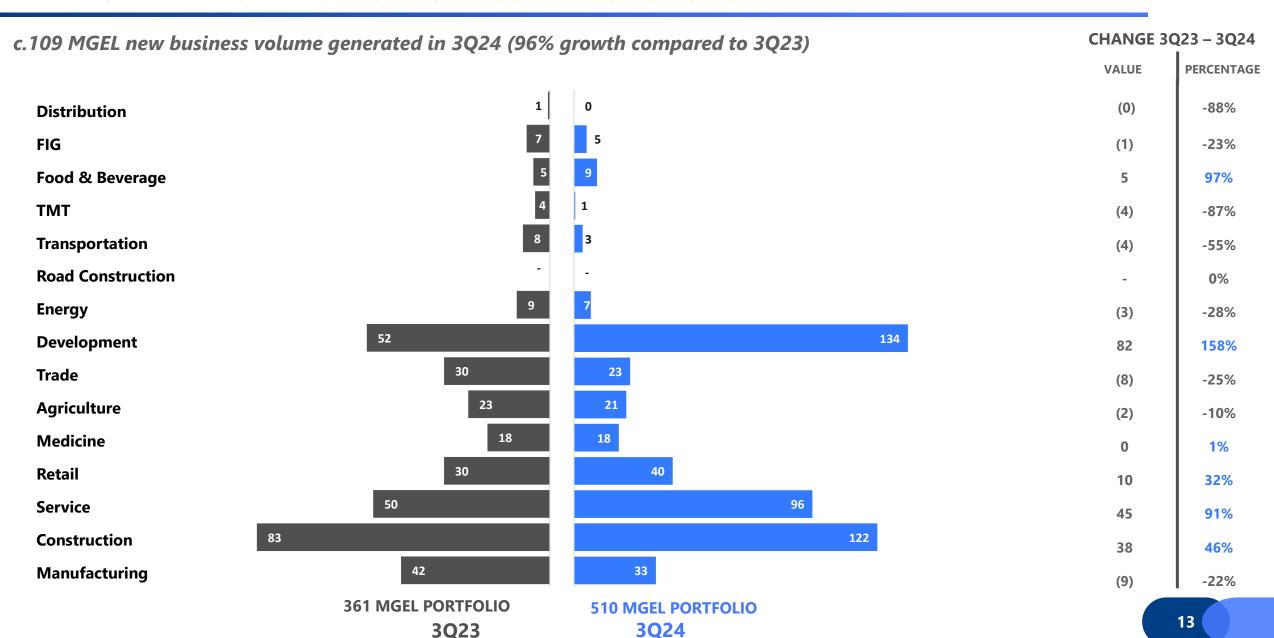




#### COOPERATION WITH TOP VENDORS SIGNIFICANT SYNERGY WITH PARENT

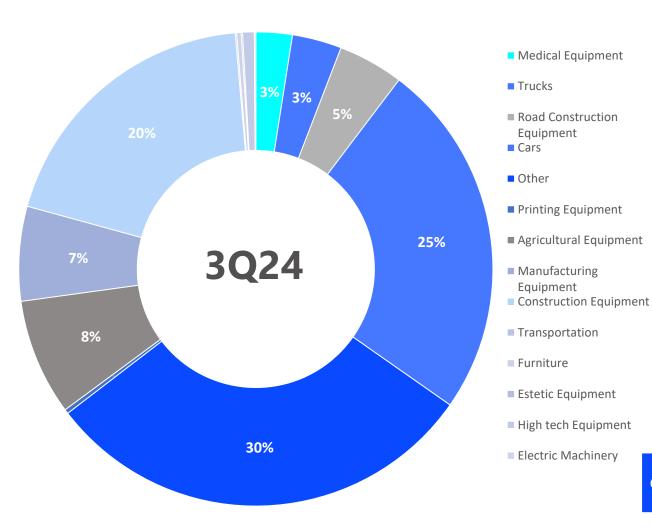


### **DIVERSIFIED PORTFOLIO ACROSS ALL SECTORS**



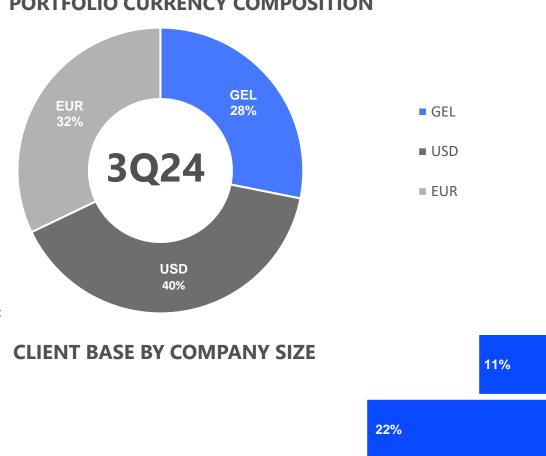
## **POTFOLIO HIGHLIGHTS**

#### PORTFOLIO BREAKDOWN BY ASSET TYPE



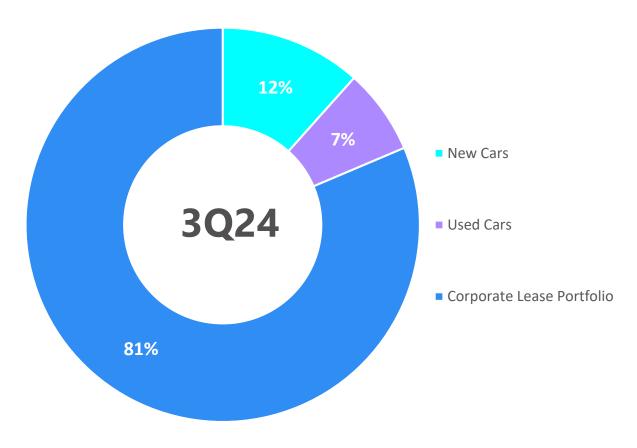
#### PORTFOLIO CURRENCY COMPOSITION

67%



## **LEASE PORTFOLIO STRUCTURE BY PRODUCTS**

#### LEASE PORTFOLIO STRUCTURE BY PRODUCT



#### **PRODUCT TERMS**

#### **Corporate Lease Portfolio**

Term: 12-84 months

Financed Amount: > \$5,000

Customer down payment: > 20%

#### **NEW CARS**

Term: 12-60 months

Financed Amount: **\$2,000 - \$300,000** 

Customer down payment: > 10%

#### **USED CARS**

Term: 12-60 months

Financed Amount: **\$5,000 - \$60,000** 

Customer down payment: > 20%

## **PERFORMANCE OVERVIEW**

#### **INCOME ON INVESTMENT IN LEASES (MGEL)**

Increasing income generation in line with growing portfolio



#### **NET INCOME (MGEL)**

Posted record high net income in 2023

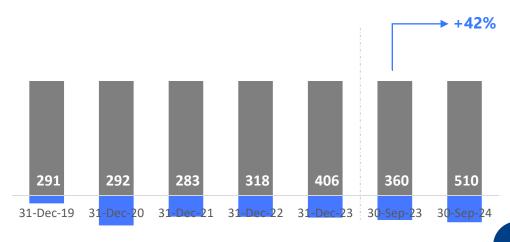


#### **NET INTEREST INCOME (MGEL)**



#### **LEASE RECIEVABLES**

Delivering steady portfolio growth with 16% CAGR over last six years



## FINANCIAL STATEMENTS

P&L (GEL, millions)	3Q24	3Q23	FY23	FY22	FY21	FY20	30	CHANGE Q23 – 3Q24 (Y-o-Y)	
Interest Income	68	53	72	58	57	46		+30%	
Net Interest Income	32	22	32	26	26	15		+44%	
Operating Provision	(7)	(4)	(7)	(5)	(6)	(11)		+61%	
Administrative Costs	(11)	(8)	(12)	(10)	(10)	(9)		+37%	
Non Operating Income/Expense	3	3	5	1	2	2		12%	
Net Income	16	12	18	13	12	(4)		+30%	
BS (GEL, Millions)	Sep-24	Sep-23	Dec-23	Dec-22	Dec-21	Dec-20	CHANGE Sep-23 –Sep- 24 (Y-o-Y)	CHANGE Dec-23 - Sep-24 (YTD)	
Lease Receivables	510	360	406	318	283	292	+42%	+26%	
Provision	(9)	(9)	(8)	(7)	(7)	(10)	+9%	+21%	
Net Lease Receivable	501	352	398	311	275	281	+42%	+26%	
<b>Total Assets</b>	613	457	516	416	371	406	+34%	+19%	
Borrowings	(464)	(358)	(404)	(313)	(300)	(358)	+30%	+15%	
OFL	(54)	(24)	(32)	(42)	(23)	(13)	+125%	+66%	
Equity	(95)	(75)	(80)	(61)	(48)	(35)	+27%	+19%	
Total Liabilities and Equity	(613)	(457)	(516)	(416)	(371)	(406)	+34%	+19%	

## **KEY PERFORMANCE INDICATORS**

Ratio	FY20	FY21	FY22	FY23	3 <b>Q</b> 23	3 <b>Q</b> 24
C/I	53.0%	35.6%	33.4%	33.2%	33.5%	33.1%
COR	4.0%	2.1%	1.9%	1.9%	1.7%	2.1%
ROA	-0.8%	3.2%	3.6%	4.0%	3.8%	4.0%
ROE	-8.1%	29.4%	23.9%	25.5%	24.0%	25.0%
Tier 1	11.3%	14.7%	16.4%	17.9%	18.7%	17.0%
Tier 2	22.6%	25.1%	25.2%	27.3%	29.1%	29.1%

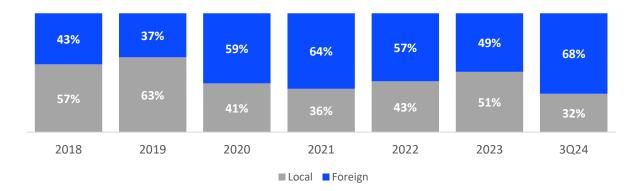
Increased profitability contributed to the improvement of ROA

ROE reflects desirable level of company's profitability and efficiency

## **FUNDING DISTRIBUTION**

#### WELL-DIVERSIFIED FUNDING STRUCTURE<sup>1</sup>







TBC LEASING AT A GLANCE INDUSTRY AND MARKET OVERVIEW PERFORMANCE OVERVIEW ANNEXES

## **E&S INITIATIVES | PROMOTING ENERGY EFFICIENT PROJECTS**

## AS COMPANY'S LONG-TERM DEVELOPMENT STRATEGY, TBCL IS COMMITTED IN FINANCING A WIDE RANGE OF ENVIRONMENTALLY CONSCIOUS AND SUSTAINABLE PROJECTS

## ACTIVE COOPERATION WITH INTERNATIONAL FINANCIAL INSTITUTIONS SUCH AS FINANCE IN MOTION, EBRD, FMO AND GGF









#### **SOLAR PANEL FINANCING**

TBCL actively started developing new products that will help increase the financing volume of energy efficient assets as well as finance the production of renewable energy such as wind power and solar panels.

To date, we have financed solar panel projects with a financing volume of 6.5 MGEL, part of which was granted by European Union under the EU4Energy Initiative.

#### **GREEN PORTFOLIO**

As part of our sustainability drive, we support our clients to shift towards a greener future by financing sustainable assets. We are actively developing new products that will help increase the financing volume of energy efficient assets as well as the production of renewable energy.

Many of our projects focus on the environment and clean energy – such as solar panels, wind power and small-scale hydro power plants. As of September 2024 Green Portfolio outstanding was 37 MGEL.

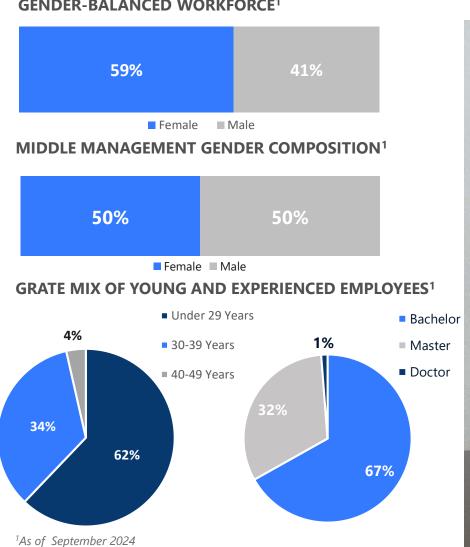


EU4Energy

## **E&S INITIATIVES | EMPLOYEE MATTERS**

#### **EQUALITY AND DIVERSITY**

GENDER-BALANCED WORKFORCE<sup>1</sup>







For more information, news and financial reports you can visit: <a href="https://tbcleasing.ge/for-investors">https://tbcleasing.ge/for-investors</a>

The information and opinions contained in this document are recorded and expressed in good faith and in reliance on sources believed to be reliable. The information may not be used, published or redistributed without the prior consent of TBC Leasing.

## **CONTACT INVESTOR RELATIONS**

#### **Mariam Mkheidze**

Head of Capital Markets and Investor Relations Management

Email: mmkheidze@tbcleasing.ge Tel: +(995 32) 212 27 77 (3202) Web: <u>Investors (tbcleasing.ge)</u>

Address: Chavchavadze Ave. 76 M, 0162, Tbilisi, Georgia

## **Tornike Egnatashvili**

Head of Financial Department

Email: tegnatashvili@tbcleasing.ge Tel: +(995 32) 212 27 77 (3027) Web: Investors (tbcleasing.ge)

Address: Chavchavadze Ave. 76 M, 0162, Tbilisi, Georgia